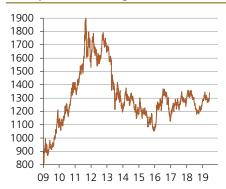
# Degussa Market Report

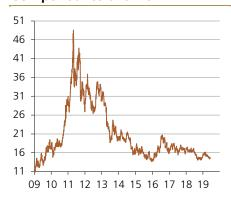
6 June 2019

**Economics** · Finance · Precious Metals

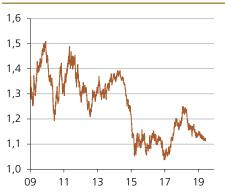
#### USD per ounce of gold



#### **USD** per ounce of silver



#### **EURUSD**



Source: Thomson Financial; graphs by Degussa.

Precious n	netals price	S				
	Actual Change against (in percent):					
	(spot)	2 W	3 M	12 M		
I. In US-dollar						
Gold	1.328.8	4.0	1.2	7.0		
Silver	14.8	2.9	-5.1	-6.4		
Platinum	811.4	-0.3	-6.7	-0.6		
Palladium	1.325.5	1.2	-14.1	40.4		
II. In euro	II. In euro					
Gold	1.180.4	3.1	2.2	10.7		
Silver	13.2	2.0	-3.9	-3.3		
Platinum	720.7	-1.1	-5.3	2.6		
Palladium	1.177.0	0.1	-13.2	44.8		
III. Gold price in other currencies						
JPY	143.594.0	2.1	-1.8	4.3		
CNY	9.178.5	3.9	4.5	10.9		
GBP	1.044.0	4.0	5.5	10.5		
INR	92.172.0	1.9	-0.9	8.0		
RUB	86.666.6	4.8	0.1	10.1		

Source: Thomson Financial; calculations by Degussa.

### OUR TOP ISSUES



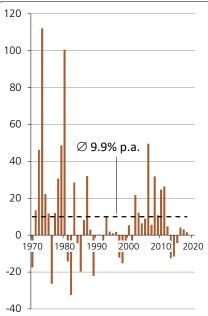
This is a short summary of our fortnightly **Degussa Marktreport**.

## Gold Outshines The US Dollar

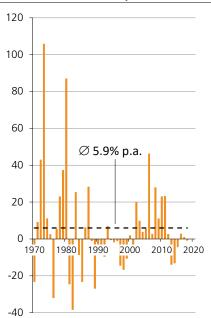
I always find it quite surprising that many people do not have a proper idea about the *value performance of gold*. So let's take a closer look at it. In the period 1970 to 2018, for instance, the annual increase in the US dollar price of gold (per ounce) was 9.9 per cent on average. Subtracting the annual increase in consumer prices (which was around 4 per cent per annum on average), the *real* increase in the price of gold was 5.9 per cent per year on average. That said, gold's long-term value performance looks pretty good. But how does it compare with its major competitor, the US dollar?

## On the performance of gold

(a) Annual gold price changes (USD/oz) in percent, nominal terms



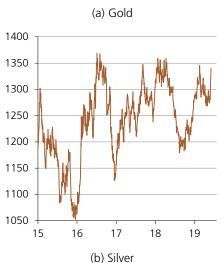
(b) Annual gold price changes (USD/oz) in percent, real (inflation-adjusted) terms

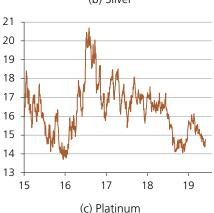


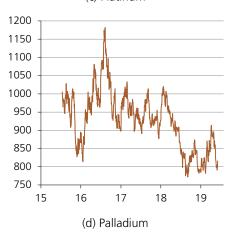
Source: Thomson Financial; calculations by Degussa.

If you had held 1 US dollar in cash, your purchasing power would have dropped by around 85 per cent from 1970 to 2018. However, this might not be a fair comparison. For holding US dollar in bank accounts gave you an interest rate. So what did you earn if you had held, say, a US dollar bank deposit with a 3 month maturity? The answer: 1 US dollar would have grown (compounded) into 8.6 US dollar. The return of your Greenback holdings (before tax) would have been 4.6 per cent per year on average – which is only slightly higher than average inflation and much lower than the real increase in the price of gold.

## Precious metal prices (USD/oz) in the last 4 years







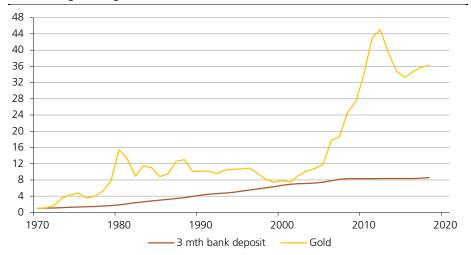


Source: Thomson Financial; graphs by Degussa.

So yes, gold has clearly outshined the US dollar in the long-term. In contrast to the US dollar, gold has not only proven its store of wealth function, it has also managed to *raise* its purchasing power over time. Ok, this may be water under the bridge. What about the future? Of course, the future is pretty much uncertain. But there are at least some factors which support the expectation that gold will continue to outperform the US dollar (or other unbacked paper currencies). Perhaps most important: There is no end in sight of the monetary policy of extreme low interest rates.

#### 2 Holding US dollar versus holding gold

1 US dollar invested in bank deposits with a 3 month maturity vis-à-vis 1 US dollar exchanged for gold, 1970 to 2018



Source: Thomson Financial; calculations Degussa. Without tax effects.

This will turn out to be a big support for gold, as the opportunity costs for holding gold decline; in the case of negative real interest rate there is actually a reward of holding gold (in terms of fending off permanent losses in the purchasing power of money). But gold is not only an effective insurance against the inflationary policies of central banks. It also provides the holder with an insurance against credit, or payment, defaults. This, in turn, should also be quite beneficial for the gold demand and therefore its price going forward.

Finally, the investor should take into account that the world's monetary system, which is built on the US dollar, has become quite vulnerable to any further financial or economic shocks. The very high debt load in many countries could make the economies come crashing down if and when growth and employment falter. That said, central banks, perhaps more than ever, will do everything in their power to prevent the next crisis – with lower interest rates, even negative interest rates, and running the printing press. In other words: The risk profile is clearly skewed towards a continuation of the debasement of unbacked paper currencies.

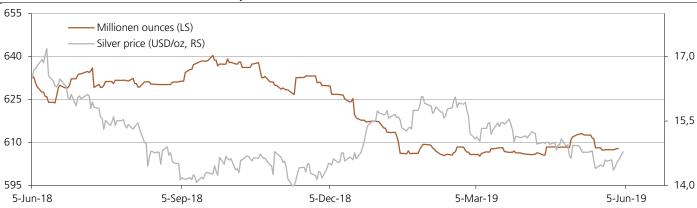
In times of a world-wide currency crisis (a rather gloomy but not impossible scenario) investors can be expected to increase their demand for US dollar at the expense of other unbacked paper currencies. However, it is also very likely that gold would then be in high demand: Gold is insurance against the US dollar – which is, by the end of the day, an unbacked paper currency like any other, and it can be debased quite easily by central bank monetary policy. In fact, there is good reason to expect that gold's value performance in the years to come will match, perhaps even exceed, the one seen in the last 50 years.

## Precious metals prices and ETF holdings

#### Gold ETFs (million ounces) und gold price (USD/oz)



#### Silver ETFs (million ounces) and silver price (USD/oz)



#### Platinum ETFs (million ounces) and platinum price (USD/oz)



Palladium ETFs (million ounces) and palladium price (USD/oz)



## Precious metals prices

#### In US-dollar

Gold		Silver		Platinum		Palladium		
I. Actual	1332.0		14.8		813.5		1329.2	
II. Gliding averages			1		1		1	
5 days	130	2.3	14	1.6	79	8.8	134	19.2
10 days	129	2.2	14.6		800.1		1336.4	
20 days	128	9.1	14.6		821.4		1327.0	
50 days	1287.3		14.9		856.1		1362.4	
100 days	1297.2		15.2		839.7		1411.0	
200 days	s 1262.9		14.9		828.1		1274.2	
III. Bandwidths for 2019	Low	High	Low	High	Low	High	Low	High
	1223	1480	14.4	19.1	785	903	1204	1368
(1)	-8	11	-3	29	-3	11	-9	3
IV. Annual averages								
2015	1260		19.1		1382		800	
2016	1163		15.7		1065		706	
2017	1242		17.0		985		617	
2018	1253		17.1		947		857	

In	Furo
	Luiv

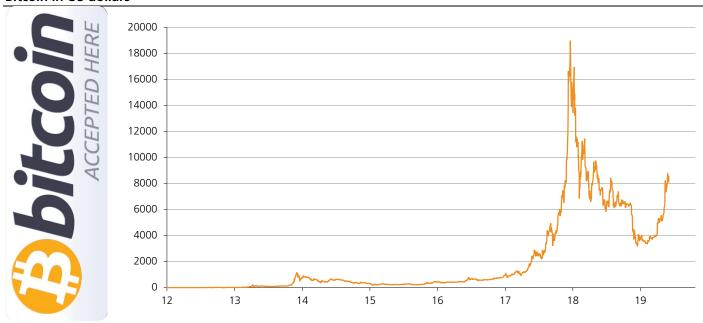
In Euro									
	Go	ld	Silver		Platinum		Palladium		
ı			1				1	,	
I. Actual	1182.8		13.2		722.4		1180.3		
I			ı		ı		ı	i	
II. Gliding averages									
5 days	116	5.9	13	3.1	715	5.1	120	0.80	
10 days	115	6.6	13.0		716.2		1196.2		
20 days	115	2.3	13	13.1		734.2		1186.2	
50 days	114	1148.0		13.3		763.4		1215.0	
		0.2	13.5		744.6		1251.0		
200 days			13.1		728.2		1121.5		
, I			l		I		ļ	,	
III. Bandwidths for 2019	Low	High	Low	High	Low	High	Low	High	
	1067.5	1292.2	12.6	16.7	685.4	788.2	1050.9	1194.7	
(1)	-10	9	-4	26	-5	9	-11	1	
IV. Annual averages			l I		1		1	ı	
=	0/	ıc		4	10	3F	60	n1	
2015	94			4	10.				
2016			14		955		633		
2017		20	15		888		557		
2018	1116		15		844		760		

Source: Thomson Financial; calculations and estimates by Degussa.

 $<sup>^{(1)}</sup>$  Estimated return against actual price in percent.

## Bitcoin, performance of various asset classes

#### **Bitcoin in US dollars**

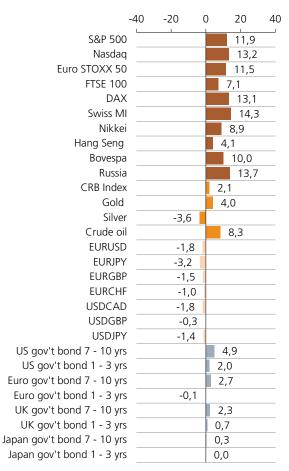


Source: Thomson Financial; graphic Degussa.

#### Performance of stocks, commodities, FX and bonds

(a) In national currencies

(b) In euro



-20 0 20 40 -40 13,7 S&P 500 Nasdaq 15,0 Euro STOXX 50 11,5 FTSE 100 8,6 DAX 13,0 15,2 Swiss MI 12,1 Nikkei 5,1 Hang Seng Bovespa 12,1 Russia 21,8 **CRB** Index 3,8 Gold 5,8 Silver -1,8 Crude oil 10,1 **EURUSD** -1,8 **EURJPY** -3,2 **EURGBP** -1,5 **EURCHF** -1,0 **USDCAD** -1,8 **USDGBP** -0,3 **USDJPY** -1,4 US gov't bond 7 - 10 yrs US gov't bond 1 - 3 yrs 3,8 Euro gov't bond 7 - 10 yrs 2,7 Euro gov't bond 1 - 3 yrs -0,1 UK gov't bond 7 - 10 yrs 3,8 UK gov't bond 1 - 3 yrs 2,1 Japan gov't bond 7 - 10 yrs 1,8 Japan gov't bond 1 - 3 yrs 1,4

Source: Thomson Financial; calculations by Degussa.



Articles in earlier issues of the Degussa Market Report

Issue	Content
6 June 2019	Gold Outshines The US Dollar
23 May 2019	The Boom That Will Have It Coming
9 May 2019	The Crusade Against Risk
25 April 2019	A Sound Investment Rationale for Gold
11 April 2019	Be Prepared For All Possibilities. The Case For Gold
28 March 2019	Sword of Damocles Over Asset Prices
14 March 2019	The Big Central Banks Increase the Case for Gold
28 February 2019	The Fed Takes Full Control of the Bond Market – And Raises The Value of Gold
14 February 2019	Everything You Always Wanted to Know About Karl Marx and Central Banking (*But Were Afraid To Ask)
1 February 2019	Pay Attention, Gold Investor: 'This Time is not Different'
17 January 2019	US Interest Rate Down, Price of Gold up
20 December 2018	Gold Money in a Digitalised World Economy
10 December 2018	The Fed Supports Gold
23 November 2018	The Fed Is Not Our Saviour
9 November 2018	The Missing Fear – And The Case For Gold
26 October 2018	President Trump is right: The Fed Is A Big Problem
12 October 2018	Here Goes The Punch Bowl
28 September 218	The Fed's Blind Flight
14 September 2018	How Fed Policy Relates to the Price of Gold
31 August 2018	Central Banks Enrich a Select Few at the Expense of Many
17 August 2018	The US dollar And Gold – Is this Time Different?
20 July 2018	Not All Is Well In Financial Markets
22 June 2018	Euro-Banks In Trouble. A Case for Gold
8 June 2018	Demand for Gold ETFs up Despite Higher Interest Rates
25 May 2018	Mind The Interest Rate
11 May 2018	Mr Buffett on Gold – Viewed Differently
27 April 2018	Moving Towards Higher Gold Prices
13 April 2018	The Risk of a Currency Crisis
29 March 2018	Walking the Tightrope
16 March 2018	Gold, Interest Rates, And Money
2 March 2018	Gold in Times of Boom and Bust
16 February 2018	The Fed Makes The Stock Market A Risky Place
2 February 2018	Central Banks Put a Safety Net Under Financial Markets
19 January 2018	Chances And Risks For Investors in 2018
21 December 2017	New Competition: Gold and Crypto Currencies Against Fiat-Monies
8 December 2017	It Is Just Another Inflationary Boom
24 November 2017	There Is, And Will Be More, Inflation
10 November 2017	Calm Markets: The Great Mystery
27 October 2017	The Interest Rate Becomes A "Crash Factor"
13 October 2017	The Great Complacency

The Degussa Marktreport (German) and the Degussa Market Report (English) are available at:

7 6 June 2019

#### Disclaimer

Degussa Goldhandel GmbH, Frankfurt am Main, is responsible for creating this document. The authors of this document certify that the views expressed in it accurately reflect their personal views and that their compensation was not, is not, nor will be directly or indirectly related to the recommendations or views contained in this document. The analyst(s) named in this document are not registered / qualified as research analysts with FINRA and are therefore not subject to NASD Rule 2711.

This document serves for information purposes only and does not take into account the recipient's particular circumstances. Its contents are not intended to be and should not be construed as an offer or solicitation to acquire or dispose of precious metals or securities mentioned in this document and shall not serve as the basis or a part of any contract.

The information contained in this document was obtained from sources that Degussa Goldhandel GmbH holds to be reliable and accurate. Degussa Goldhandel GmbH makes no guarantee or warranty with regard to correctness, accuracy, completeness or fitness for a particular purpose.

All opinions and views reflect the current view of the author or authors on the date of publication and are subject to change without notice. The opinions expressed herein do not necessarily reflect the opinions of Degussa Goldhandel GmbH. Degussa Goldhandel GmbH is under no obligation to update, modify or amend this document or to otherwise notify its recipients in the event that any circumstance mentioned or statement, estimate or forecast set forth in this document changes or is subsequently rendered inaccurate.

The past performance of financial instruments is not indicative of future results. No assurance can be given that any views described herein would yield favorable returns on investments. There is the possibility that said forecasts in this document may not come to pass owing to various risk factors. These include, without limitation, market volatility, sector volatility, corporate actions, the unavailability of complete and accurate information and/or the circumstance that underlying assumptions made by Degussa Goldhandel GmbH or by other sources relied upon in the document should prove inaccurate. Neither Degussa Goldhandel GmbH nor any of its directors, officers or employees shall be liable for any damages arising out of or in any way connected with the use of this document and its content.

Any inclusion of hyperlinks to the websites of organizations in this document in no way implies that Degussa Goldhandel GmbH endorses, recommends or approves of any material on or accessible from the linked page. Degussa Goldhandel GmbH assumes no responsibility for the content of and information accessible from these websites, nor for any consequences arising from the use of such content or information.

This document is intended only for use by the recipient. It may not be modified, reproduced, distributed, published or passed on to any other person, in whole or in part, without the prior, written consent of Degussa Goldhandel GmbH. The manner in which this document is distributed may be further restricted by law in certain countries, including the USA. It is incumbent upon every person who comes to possess this document to inform themselves about and observe such restrictions. By accepting this document, the recipient agrees to the foregoing provisions.

#### Imprint

Marktreport is published every 14 days on Thursdays and is a free service provided by Degussa Goldhandel GmbH.

Deadline for this edition: 6 June 2019

Publisher: Degussa Degus Degussa Degus

E-Mail: info@degussa-goldhandel.de, Internet: www.degussa-goldhandel.de

Editor in chief: Dr. Thorsten Polleit

Degussa Market Report is available on the Internet at: http://www.degussa-goldhandel.de/infothek/marktreport/



#### Frankfurt Headquarters

Kettenhofweg 29 · 60325 Frankfurt

Phone: 069-860 068 – 0 · info@degussa-goldhandel.de

#### Retail buying and selling outlets in Germany:

**Augsburg** (shop & showroom): Maximiliansstraße  $53 \cdot 86150$  Augsburg Phone:  $0821-508667 - 0 \cdot augsburg@degussa-goldhandel.de$ 

**Berlin** (shop & showroom): Fasanenstraße  $70 \cdot 10719$  Berlin Phone: 030-8872838 –  $0 \cdot$  berlin@degussa-goldhandel.de

**Frankfurt** (shop & showroom): Kettenhofweg  $25 \cdot 60325$  Frankfurt Phone: 069-860  $068 - 100 \cdot frankfurt@degussa-goldhandel.de$ 

**Hamburg** (shop & showroom): Ballindamm  $5 \cdot 20095$  Hamburg Phone: 040-329 0872 –  $0 \cdot$  hamburg@degussa-goldhandel.de

**Hanover** (shop & showroom): Theaterstraße  $7 \cdot 30159$  Hanover Phone: 0511-897338 –  $0 \cdot$  hannover@degussa-goldhandel.de

**Cologne** (shop & showroom): Gereonstraße  $18-32 \cdot 50670$  Cologne Phone: 0221-120  $620-0 \cdot koeln@degussa-goldhandel.de$ 

**Munich** (shop & showroom): Promenadeplatz 12 · 80333 Munich Phone: 089-13 92613 – 18 · muenchen@degussa-goldhandel.de

**Munich** (Old Gold Centre): Promenadeplatz 10 · 80333 Munich Phone: 089-1392613 – 10 · muenchen-altgold@degussa-goldhandel.de

**Nuremberg** (shop & showroom): Prinzregentenufer  $7 \cdot 90489$  Nuremberg Phone: 0911-669 488 –  $0 \cdot$  nuernberg@degussa-goldhandel.de

**Pforzheim** (refinery): Freiburger Straße 12 · 75179 Pforzheim Phone: 07231-58795 – 0 · pforzheim@degussa-goldhandel.de

 $\textbf{Stuttgart} \ (shop\ \&\ showroom)\textbf{:}\ Kronprinzstra\\ \textbf{Be}\ 6\cdot 70173\ Stuttgart\\ \textbf{Phone:}\ 0711-305893-6\cdot stuttgart\\ \textbf{Qdegussa-goldhandel.de}$ 

#### Retail buying and selling outlets around the world:

**Zurich** (shop & showroom): Bleicherweg 41 · 8002 Zurich Phone: 0041-44-40341 10 · zuerich@degussa-goldhandel.ch

**Geneva** (shop & showroom): Quai du Mont-Blanc  $5\cdot 1201$  Genève Phone: 0041-22 908 14 00  $\cdot$  geneve@degussa-goldhandel.ch

**Madrid** (shop & showroom): Calle de Velázquez 2 · 28001 Madrid Phone: 0034-911 982 900 · info@degussa-mp.es

**London** Sharps Pixley Ltd. (member of the Degussa Degroup) Phone: 0044-207 871 0532 · info@sharpspixley.com